

Street Resurfacing Update

September 26, 2017

Previous Resurfacing Funding




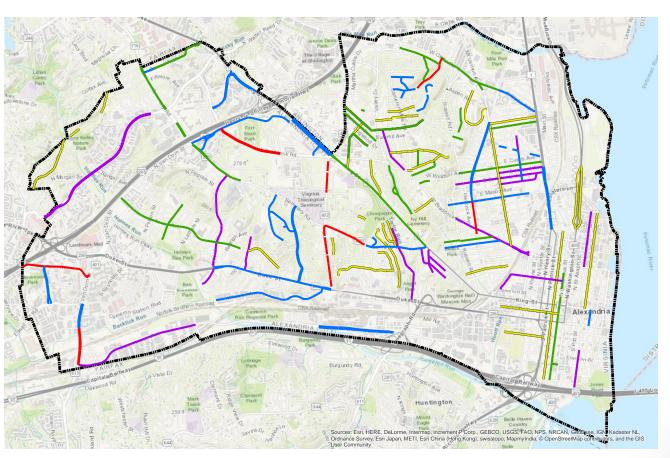
FY	City	VDOT Revenue Sharing	VDOT Primary Extension	Total
2014	\$2,295,679	n/a	n/a	\$2,295,679
2015	\$4,375,000	\$118,000	n/a	\$4,493,000
2016	\$3,725,000	\$1,875,000	\$940,000	\$6,540,000
2017	\$3,375,000	\$2,425,000	\$500,000	\$6,300,000
2018	\$5,300,000	n/a	\$1,000,000	\$6,300,000





[226 lane miles out of 561 lane miles addressed through FY17]









• FY18

✓ No Revenue Sharing funds for the City

Impact:

✓ FY18 shortfall of \$1.5M and ~15 lane miles in deferred street maintenance

FY18 Outcome:

✓ City allocated an additional \$1.9M to cover the shortfall and avoid deferred maintenance





- Planned changes could be beneficial for city
 - ➤ Allocation limitations for jurisdictions
 - 2 yr application cycle
 - Limit of \$5M per year
- The City participates in the VDOT program to maximize project completion while minimizing the fiscal impact on the City.



Paving Coordination

Tools to expand coordination efforts

- ✓ Geographic Information Systems
- ✓ Regular meetings with key stakeholders
- ✓ Permit System upgrade

Internal and External Partners

- Utilities major effort
- Developers
- Department of Project Implementation (DPI)
- Alexandria Police Department (APD)





FY2017-22 City Council Strategic Plan Goal: Increase Alexandria's Pavement Condition Index (PCI) rating from 58/100 (fair) in 2016 to 71/100 (satisfactory)

Indicator	FY14	FY15	FY16	FY17	Target
PCI	-	-	58	*61	70
Lane Miles Repaved	43	45	66	72	71

^{*}Staff performs an independent citywide PCI assessment every three years. The most recent was in FY2016. FY2017 numbers are estimated.



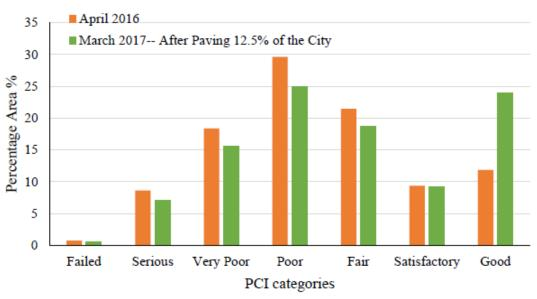


April 2016

- 57% City's roadways in poor (or worse) condition
- Roadway PCI 58
- Alley PCI 46.8

March 2017 (12.5% of pavement resurfaced since April 2016)

- Roadway PCI 61.1
- Alley PCI 56.6





Questions? Thank You.