# Transportation Demand Management (TDM) Program


FY 16 TDM Operations Grant Docket Memo



## What is Transportation Demand Management?




- Encourages travel using any method except driving alone
- Increases travel choices, offering the opportunity to choose how, when and if travel will occur
- Aims to balance demand with the transportation system
- Promotes more efficient use of the existing transportation systems



## **Benefits of TDM**





## **Adopted Plans**



<u>Plan</u>	<u>Language</u>
Strategic Plan, Goal #3	"A multimodal transportation network that supports sustainable land use and provides internal mobility and regional connectivity for Alexandrians. Increase the use of non-single occupancy vehicle modes of transportation."
Transportation Master Plan, Transportation Vision	"Envisions a transportation system that encourages the use of alternative modes of transportation, reducing dependence on the private automobile."
Eco-City Charter	"Encourage modes of transportation that reduce dependence upon the private automobile by promoting mass transit and pedestrian- and bike-friendly transportation networks."
Department of Rail and Public Transportation Strategic Plan Goals	"Increase communication to the general public, businesses and community decision-makers on transportation choices and telecommuting"

## **Employer Outreach**





#### **Programs and Services**

- Van Start/Van Save
- Commute Benefit Assistance



#### Outreach

- 3,800 Personal Contacts
- 35 On-site events
- 67 Sales meetings

## **Community Outreach**





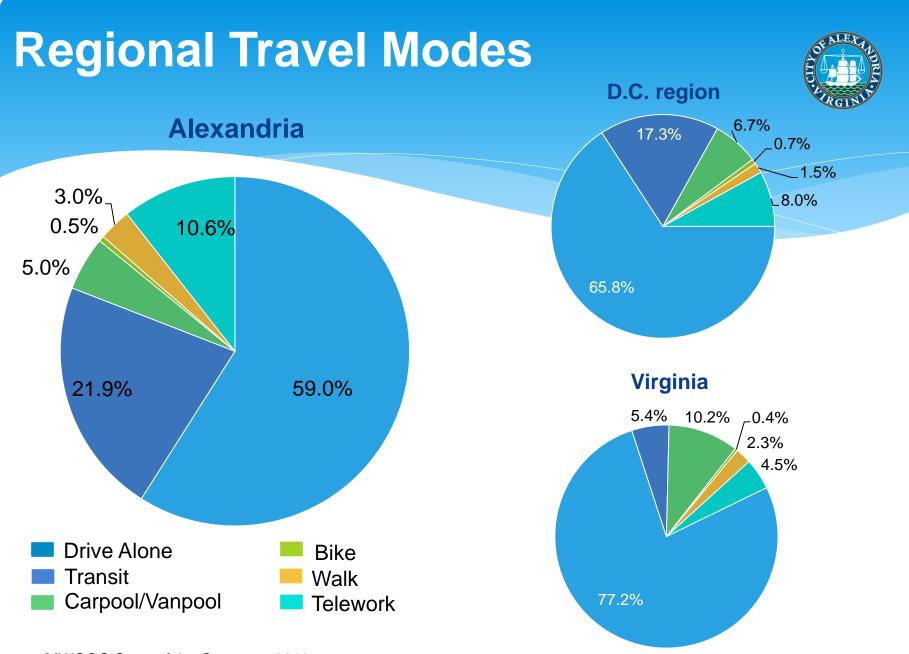
#### **Programs and Services**

- 140 Retail Partners
- 1,700 New Homeowner Mailings



#### Outreach

- 43 Events Attended
- 50,000 brochures distributed



Source: MWCOG State of the Commute 2013. US Census Bureau 2013. File S0801 – Commuting Characteristics by Sex.

## Goals and Strategies



#### **Number reached through Local Motion**

FY 2013 127,411

FY 2014 133,997 **+5.2%** 



#### **Number of customer engagements**

FY 2013 14,295

FY 2014 20,120 **+40.7%** 

#### Percent of commuters who drive alone

FY 2014

Region 66%

Alexandria 59%



#### **Coordination with Partners**



















